

TOM NEWBY SCHOOL EXAMINATION



Subject	Creative Art	Examiner	Miss M d'Hotman de Villiers Mrs R Visser
Date	23 November 2018	Total marks	100
Session	1	Duration	2 hours
Grade	7	Moderator	Mrs A Singh
Special inst	ructions/		·
Equipment			

This Exam has been compiled using notes and information contained in the Tom Newby School book. The marking memorandum has been compiled accordingly. While alternative responses will be given due acknowledgement, the official memorandum will be considered a priority document to ensure uniformity of marking. Time allocation on this examination includes provision for concession.

Name and Surname:		e Co
Class:		
Art mark:/	50	
Music mark:/	50	
Total mark:/	100	

Instructions:

- 1. Write your name, surname and class on the paper.
- This paper is made up of two section:
 Section A: Visual Art (50 marks) and Section B: Music (50 marks)
- 3. Read through and follow all of the instructions carefully.
- 4. Answer all questions on the question paper.
- 5. Please write neatly and try to answer all of the questions to the best of your ability.



Section A: Visual Art (50 marks)

Question 1: Match the Column

(10)

Match the art concepts in Column A with the definitions/explanations in Column B. Write the letter from Column B, in the spaces provided below.

Column A		Column B		
1.1.	Mood	a. A continuous mark on a page or a surface.		
1.2.	Proportion	b. Opposite elements used together to create contrast.		
1.3.	Linear Perspective	c. How something feels or appears to feel.		
1.4.	Contrast	d. The feeling or emotion an artwork generates.		
1.5.	Pattern	e. A 2D object or area bordered by edges.		
1.6.	Complementary colours	f. Using lines to create the illusion of space.		
1.7.	Texture	g. Lines colours or shapes repeated over and over.		
1.8.	Tone	h. The relationship of elements to one another.		
1.9.	Line	i. Opposites on the colour wheel.		
1.10.	Shape	j. The lightness or darkness of a colour.		

1.1	1.2	1.3	1.4	1.5
1.6	1.7	1.8	1.9	1.10

Question 2: Perspective

(6)

In the block below, use a ruler and a pencil to draw a 5cm cube in two-point perspective.

2.2. Dood the anti-balay by Mickella Course on art rollers average as	
3.2 Read the quote below by Michelle Gaugy, an art gallery owner, an stating if you agree or disagree with her. Provide three reasons for	
"I don't care much for Andy Warhol's work. It's colourful, cheerfu	ıl, and can be fun foı
decor. But for me, it lacks emotional depth, so is disqualified for	any short list I might
have for art I love."	(4)

Question 4: Pop Art

(5)

Look at the following picture and answer the questions that follow.



- 4.1 What is the name of the artist who created this artwork? (1)
- 4.2 What do you think the repetition of the soup cans symbolises? (1)
- 4.3 What were Pop Art artists trying to accomplish by creating art that depicted ordinary everyday objects? (1)

- 4.4 Name one other artist who was well-known for Pop Art? (1)
- 4.5 Apart from everyday objects, what else did Pop Art artists use as the subjects of their artworks? (1)

Question 5: Visual Literacy

(21)

Study the pictures below and answer the questions that follow.



Picture A



Picture B

5.1 How do picture A and picture B make you feel?

(2)

5.2 Compare the body language of the girls in each picture and explain how this helps portray emotion in the picture. (4)

- 5.3 Each artist has used space in opposite ways. Explain how they differ and why you think they did this.(3)

5.4 Both pictures contain white. Compare how the other colours in each pict	ure react with
the white to create the mood.	(2)
Study the picture below and answer the questions that follow.	
Leons Minus	
5.5 Explain how the artist has created the illusion of movement in the picture	e. (1)
5.6 Identify two design principles that are used in the picture.	(2)
5.7 Do you think this is a good painting? Provide three reasons from the pict	ure to support
your opinion.	(4)

5.8	8 Give this painting a name and provide two reasons from the painting to support the		
	name.	(3)	

Total Section A = 50 marks

Section B: Music (50 marks)

Question 1

Match the music notation in Column A, to the correct letter name in Column B. Write the correct letter in the ANSWER column. (7)

	Column A	ANSWER		Column B
1)	9 : •		a) F	
2)	2		b) E	
3)	9:		c) C	
4)	9: 0		d) G	
5)	2:		f) B	
6)	2:1		g) A	
7)	2:1		h) D	

Question 2

Give the name of the following signs:





2.3 Draw the amount of notes needed, inside the music bar on any line or space.

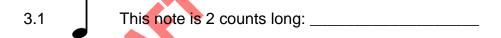
Remember to look at the time signature first.





Question 3

State whether the following statements are True of False. (6)



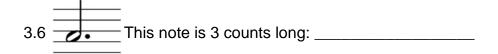
- This note is 4 counts long:
- 3.3 This note is half a count long: _____
- 3.4 This note is 1 count long:

(4)

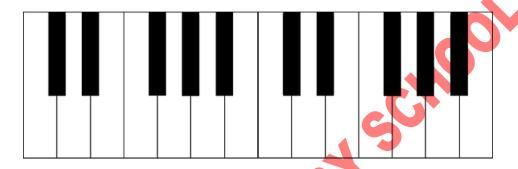
(1)



This rest is 1 count long:



3.7 Fill in the missing letter names on the piano keyboard:



Question 4

Study the piece of music below and answer the questions that follow.

4.7 How many voices can sing together in this piece of music?



4.1 What does the "S" stand for?	(1)
4.2 What does the "A" stand for?	(1)
4.3 What does the "T" stand for?	(1)
4.4 What does the "B" stand for?	(1)
4.5 Which two lines in the music score are indicated for female voices?	(1)
4.6 Which two lines in the music score are indicated for male voices?	(1)

4.8 What does <i>4-part harmony</i> mean?	(3)

Question 5

Study the two pieces of music below and answer the questions that follow.

Music piece A:



Music piece B:



5.1 In your own words, describe if music piece A is thin or thick texture: (2)

5.2 In your own words, describ	pe if music piece B is thin or th	ick texture: (2)
5.3 In your own words, describ	pe what <i>texture</i> in music is:	(5)
Question 6		3
Quietly clap the following rhyth listed below. Write your answe		
Justin Bieber	Queen	Ed Sheeran
Lolli Pop	Coldplay	Bruno Mars
Miley Cyrus	Script	Matthew Mole

Total Section B = 50 marks

Shawn Mendes

GRAND TOTAL = 100 MARKS